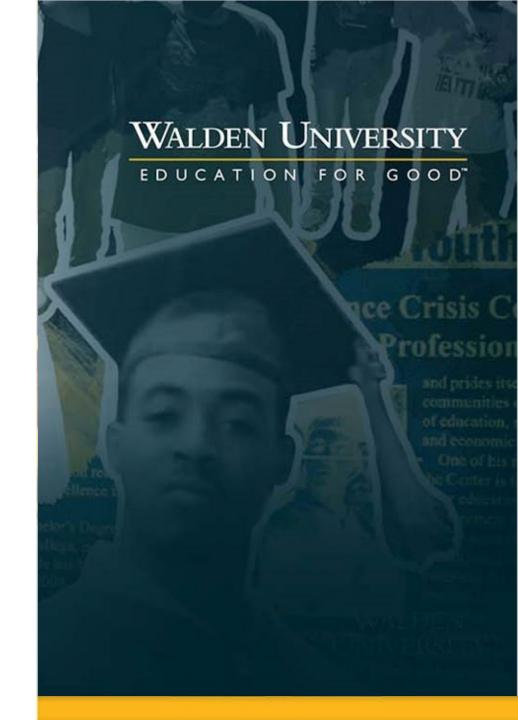
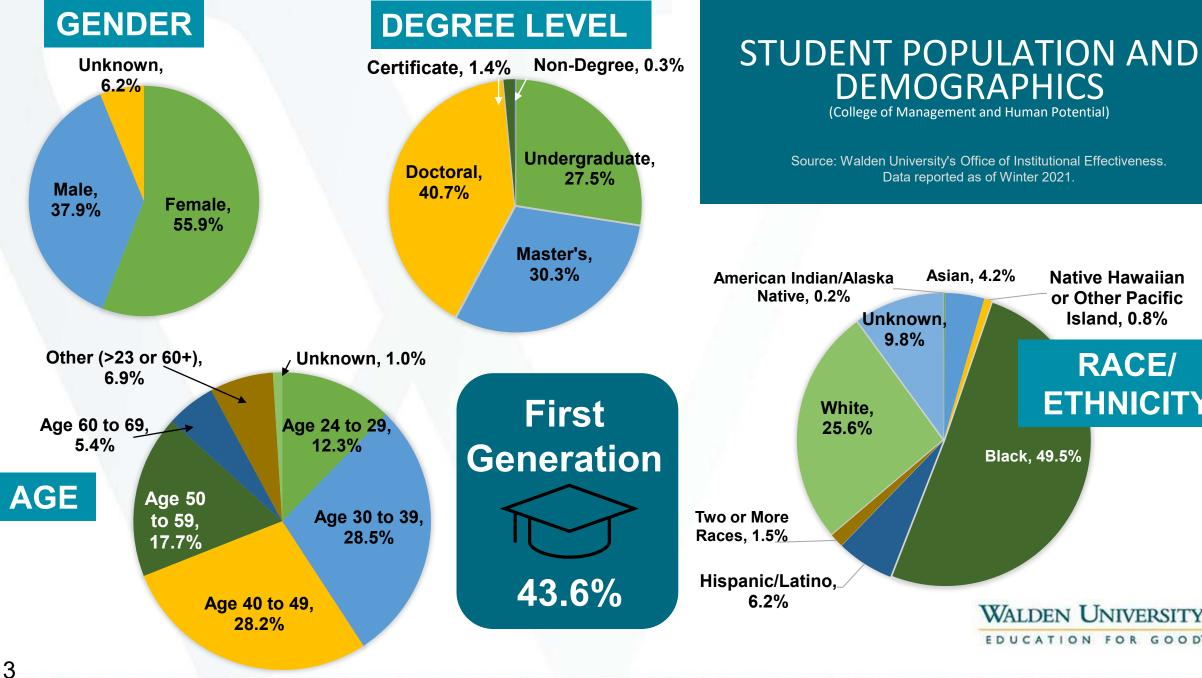


TABLE OF CONTENTS

The Walden Experience and Satisfaction Ratings

Student Population and Demographics	Page 3
Student Satisfaction	Pages 4–5
Student Likelihood of Recommending Walden	Page 6
Alumni Satisfaction	Page 7
Alumni View of Diversity at Walden	Page 8
Alumni Likelihood of Recommending Walden	Page 9
Alumni Motivation for Higher Education	Page 10
Alumni Effecting Positive Social Change & Volunteerism	Page 11
Faculty Satisfaction	Page 12 – 13
Faculty Views on Walden Diversity	Page 14





Native Hawaiian

or Other Pacific

Island, 0.8%

RACE/

ETHNICITY

WALDEN UNIVERSITY

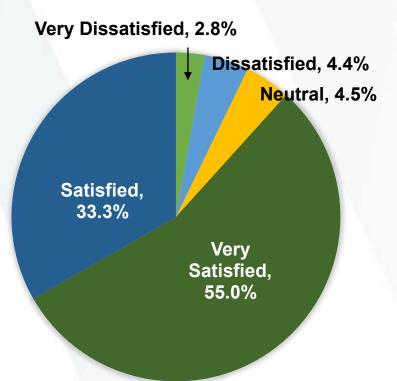
EDUCATION FOR GOOD

Black, 49.5%

STUDENT SATISFACTION: College of Management and Technology

OVERALL SATISFACTION

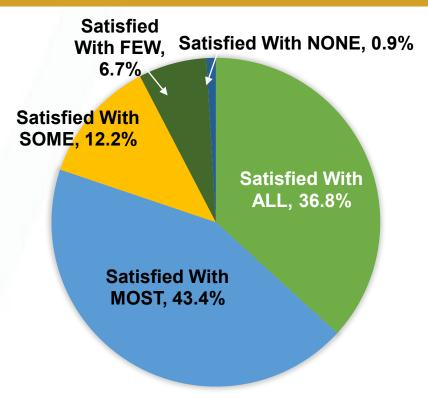
Q: How satisfied are you with Walden overall?



Source: The 2021 Student Satisfaction Survey is distributed annually. The information was collected from October 11, 2021, to October 31, 2021, using a web-based survey. A total of 9,766 students completed the survey for a response rate of 21.9% overall. Number of respondents to this question: 9,764 overall and 902 within the College of Management and Technology.

SATISFACTION WITH FACULTY

Q: Which of the following statements best describes your overall satisfaction with Walden professors?



Source: The 2021 Student Satisfaction Survey is distributed annually. The information was collected from October 11, 2021, to October 31, 2021, using a web-based survey. A total of 9,766 students completed the survey for a response rate of 21.9% overall. Number of respondents to this question: 9,215 overall and 862 within the College of Management and Technology.

STUDENT SATISFACTION: Program Specific

OVERALL SATISFACTION

Q: How satisfied are you with Walden overall?

	Satisfied	Neutral	Dissatisfied
BS in Information Technology	86.4%	9.0%	4.5%
BS in Accounting	93.0%	0.0%	7.0%
BS in Business Administration (All formats)	95.8%	2.5%	1.6%
MS in Accounting	100%	N/A	N/A
Master of Business Administration (All formats)	92.6%	3.7%	3.7%
MS in Project Management	83%	17%	0.0%
Doctor of Business Administration	81.8%	6.2%	12.0%
PhD in Management	100%	N/A	N/A

Source: The 2021 Student Satisfaction Survey is distributed annually. The information was collected from October 11, 2021, to October 31, 2021, using a web-based survey. A total of 9,766 students completed the survey for a response rate of 21.9% overall. Number of respondents to this question: 9,764 overall and 902 within the College of Management and Technology. Respondents per program range from 6 (MS Proj Mgt) to 341 (DBA).

SATISFACTION WITH FACULTY

Q: How satisfied are you with Walden professors?

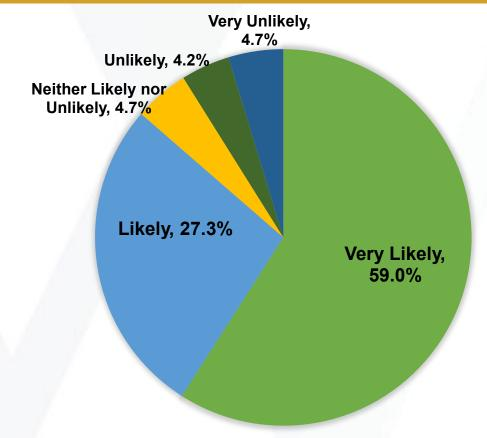
	Satisfied With ALL	Satisfied With MOST	Satisfied With SOME	Satisfied With a FEW	Satisfied With NONE
BS in Information Technology	45%	40%	5%	10%	N/A
BS in Accounting	40%	40%	7%	13%	N/A
BS in Business Administration (All formats)	50.9%	38.8%	6.0%	4.3%	N/A
MS in Accounting	64%	18%	18%	N/A	N/A
Master of Business Administration (All formats)	59%	28%	8%	5%	N/A
MS in Project Management	33%	50%	17%	N/A	N/A
Doctor of Business Administration	37.9%	36.1%	15.3%	8.9%	1.8%
PhD in Management	32.7%	46.4%	15.5%	4.5%	0.9%

Source: The 2021 Student Satisfaction Survey is distributed annually. The information was collected from October 11, 2021, to October 31, 2021, using a web-based survey. A total of 9,766 students completed the survey for a response rate of 21.9% overall. Number of respondents to this question: 9,215 overall and 862 within the College of Management and Technology. Respondents per program range from 6 (MS Proj Mgt) to 327 (DBA).

STUDENT LIKELIHOOD OF RECOMMENDING WALDEN

LIKELIHOOD OF RECOMMENDING

Q: How likely are you to recommend Walden University to others?

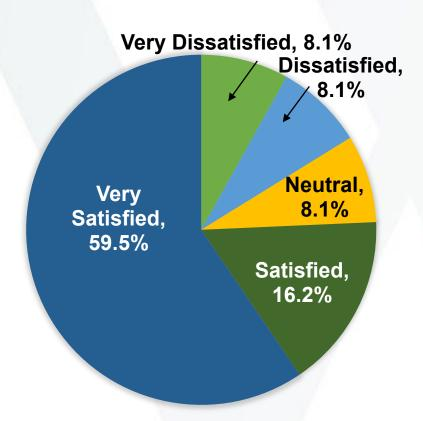




ALUMNI SATISFACTION

OVERALL SATISFACTION

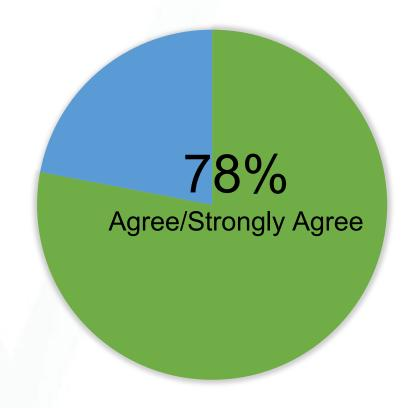
Q: How satisfied are you with Walden overall?



Source: The 2022 Alumni Satisfaction Survey was a web-based survey administered to alumni who graduated 1,3, and 5 years from their start date. Data was collected from February 16-28, 2022. A total of 858 alumni completed the survey for a response rate of 6.0%. The total number of respondents to this question: 829 overall and 74 within the College of Management and Technology.

SATISFACTION WITH CURRICULUM

Q: Please indicate your level of agreement with the following statement about the quality of instruction at Walden: The Walden curriculum was relevant to my work.



Source: The 2022 Alumni Satisfaction Survey was a web-based survey administered to alumni who graduated 1,3, and 5 years from their start date. Data was collected from February 16-28, 2022. A total of 858 alumni completed the survey for a response rate of 6.0%. The total number of respondents to this question: 461 overall and 54 within the College of Management and Technology.



ALUMNI VIEW OF DIVERSITY AT WALDEN

Q: For each statement, please indicate your level of agreement or disagreement about the impact of Walden on your professional life.

(Agreement response options: Strongly Disagree, Disagree, Neither Disagree nor Agree, Agree, Strongly Agree)

Agree/Strongly Agree

82%

Agree/Strongly Agree

77%

Agree/Strongly Agree

81%

Faculty were respectful of perspectives different from their own.

Walden faculty created an inclusive environment for all students.

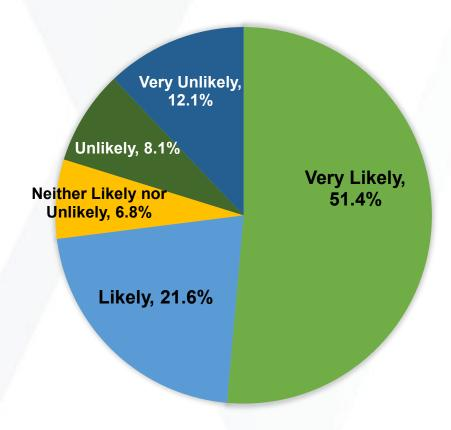
Walden's curriculum allowed me to reflect on my classmate's diverse perspectives.



ALUMNI LIKELIHOOD OF RECOMMENDING WALDEN

LIKELIHOOD OF RECOMMENDING

Q: How likely are you to recommend Walden University to others?





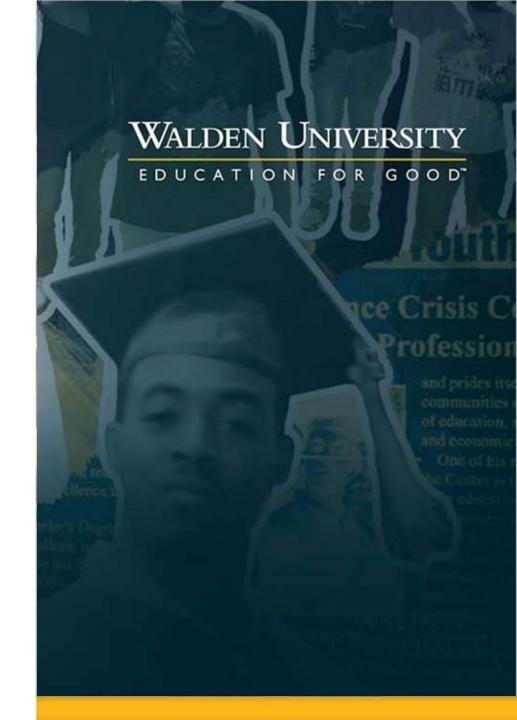
ALUMNI MOTIVATION FOR HIGHER EDUCATION

Q: Survey participants were asked to select the 3 factors that best describe their primary motivation for pursuing higher education. The top three reasons include:

#1 Being intellectually challenged.

#2 Fulfilling a lifelong goal.

#3 Advancing careers within the same industry.



ALUMNI EFFECTING SOCIAL CHANGE & VOLUNTEERISM

SOCIAL CHANGE

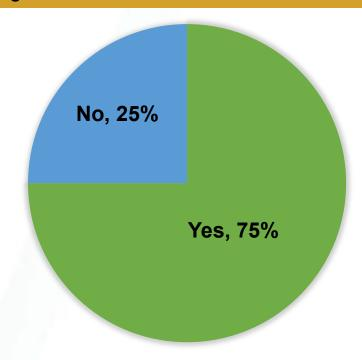
Q: To what extent have your Walden studies helped you contribute to positive social change inside or outside your profession?



Source: The 2022 Alumni Satisfaction Survey was a web-based survey administered to alumni who graduated 1,3, and 5 years from their start date. Data was collected from February 16-28, 2022. A total of 858 alumni completed the survey for a response rate of 6.0%. The total number of respondents to this question: 750 overall and 66 within the College of Management and Technology.

VOLUNTEERISM

Q: Within the past year, have you done any volunteer activities through or for an organization?

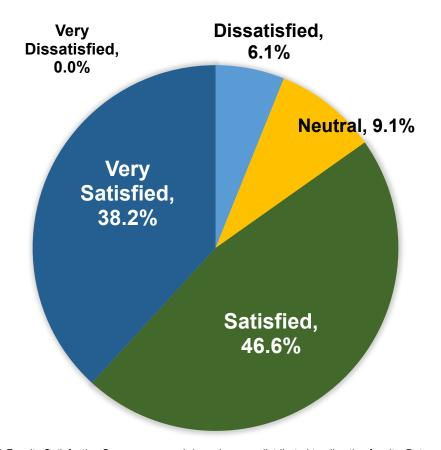



Source: The 2022 Alumni Satisfaction Survey was a web-based survey administered to alumni who graduated 1,3, and 5 years from their start date. Data was collected from February 16-28, 2022. A total of 858 alumni completed the survey for a response rate of 6.0%. The total number of respondents to this question: 759 overall and 67 within the College of Management and Technology.

FACULTY SATISFACTION

OVERALL SATISFACTION

Q: Overall, how satisfied are you as a faculty member at Walden?





FACULTY SATISFACTION

Likely/Very Likely

76.6%

Likely/Very Likely

76.5%

What is the likelihood that you will still be a part of Walden five years from now?

How likely are you to recommend working at Walden University to a colleague?



FACULTY VIEWS ON WALDEN DIVERSITY

Q: Please rate your level of agreement with the following statement. I feel the Walden University actively encourages the following:

	% AGREE / STRONGLY AGREE
Racial / Ethnic Diversity	81.3%
Gender Diversity	81.1%
Sexual Orientation Diversity	78.0%
Disability Diversity	71.5%
International Diversity	75.2%
Socioeconomic Diversity	63.9%
Age Diversity	71.9%
Religious and Spiritual Diversity	65.6%

